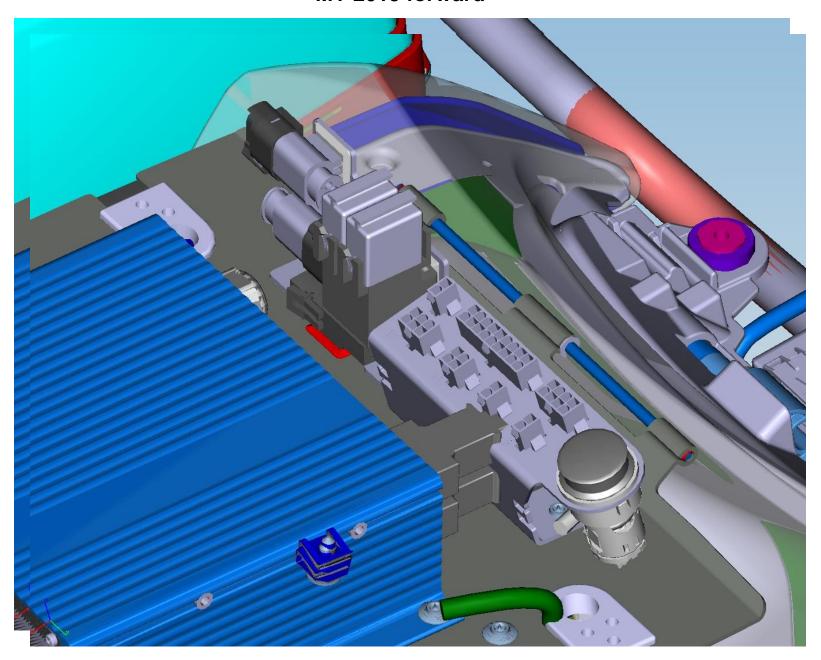
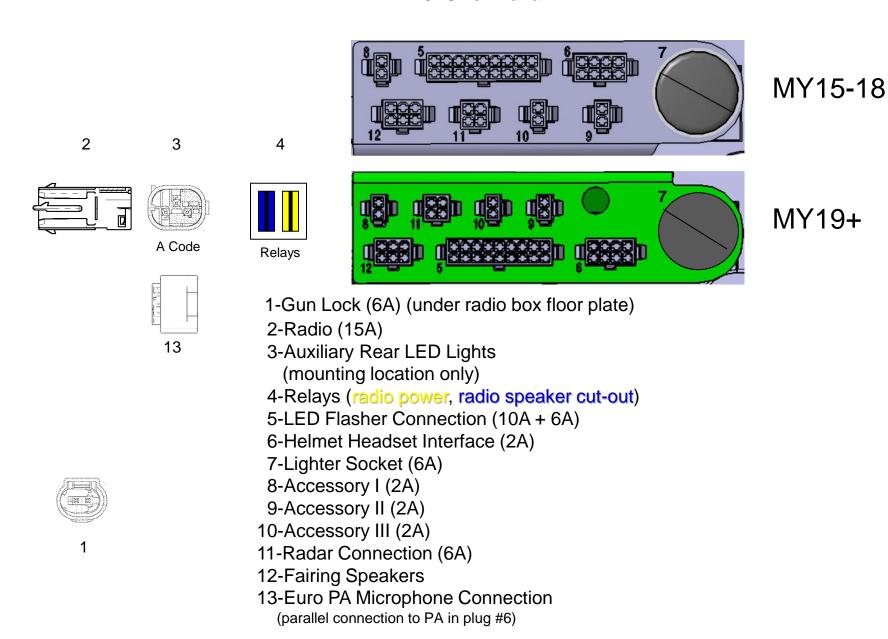
R 1200 / 1250 RT-P Harness Connections MY 2015 forward



R 1200 / 1250 RT-P Harness Connections MY 2015 forward



R 1200 / 1250 RT-P Harness Connections MY 2015 forward Radio Box Connections

1-Gun Lock, 6A

X1716 https://fmsaccessories.com/sealed-bmw-connector-sets

2-Radio, 15A

ET865 https://fmsaccessories.com/radio-connection-plug-code-a

3-Auxiliary Rear Duplex LED (holder clip only)

4-Relays

8-Accessory I

ET884 https://fmsaccessories.com/accessory-i-iii-connection-plugs

5-LED Flasher Input ET381

6-Helmet Headset Interface

ET1715 https://fmsaccessories.com/helmet-headset-connection-plugs



- Power Gun Lock (from Pin 46 6A, 30 seconds after activation) GR RS
- 2 Ground BR



- 1 Radio Power + (from relay controlled by GMSF Pin 9, 0.3A, 30 min. after ign. off) RT SW
- 2 Radio Ground B



See Flasher Diagram



Relays for Radio & Fairing Speaker Cut-out



- \prec
- Auxiliary I (GMSF Pin 33 2A, 60 seconds after ign. off) GN R
- 2 Ground B



See Flasher Diagram

- F1 PTT Switch Signal (GMSF Pin 23 0.65A, momentary, 30 minutes after ign. off) SW GR F2 PTPA Switch Signal (GMSF Pin 34 – 2A, momentary, 30 minutes after ign. off) SW RT
- 3 Headset Interface Power (GMSF Pin 20 2A, 30 minutes after ign. off) SW V
- 4 Ground BR
- 5 Side Stand Extended Signal (direct connection to MC side stand switch in harness.) GR GN
- 6 Microphone NF to Siren PA
- 7 PTT + to siren PA (do not activate directly from F2 pin 2 or increased noise will result)
- 8 PTT 2 Switch Signal (GMSF Pin 21 0.6A, momentary; 30 minutes after ign. off) SW GN

R 1200 / 1250 RT-P Harness Connections MY 2015 forward Radio Box Connections

7-Accessory Lighter Socket

ET1427 https://fmsaccessories.com/printer-power-connector

9-Accessory II

ET1711 https://fmsaccessories.com/accessory-i-iii-connection-plugs

10-Accessory III

ET885 https://fmsaccessories.com/accessory-i-iii-connection-plugs

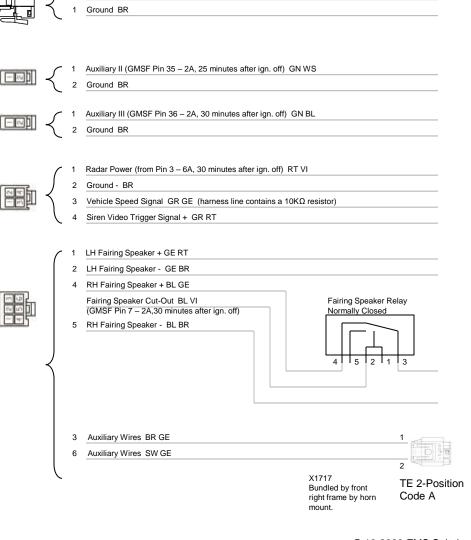
11-Radar, 6A

ET1712 https://fmsaccessories.com/radar-connection-plug

12-Fairing Speakers

ET380 https://fmsaccessories.com/speaker-connection-plugs

Plug for extension wires near Handlebar (2-position pin housing Code A) https://fmsaccessories.com/sealed-bmw-electrical-connector-sets



Accessory Power (GMSF Pin 3 - 6A, 30 minutes after ign. off / shared with Radar Plug) RT VI

R 1200 / 1250 RT-P Harness Connections MY 2015 forward Other Electrical Connections

13-Euro PA Microphone Connection Plug

https://fmsaccessories.com/sealed-bmw-connector-sets



Front Accessory USB Socket

(dealer installed option)

https://fmsaccessories.com/fairing-usb-outlet-w-voltmeter-on-off-switch

Cigarette Lighter

or USB

Socket

Front Lighter / USB Socket

X98 https://fmsaccessories.com/fairing-waterproof-lighter-socket

Fused Front Socket Harness

(dealer installed option)

https://fmsaccessories.com/front-fused-power-socket-harness

Map Light Plug @ Steering Head

ET1718 https://fmsaccessories.com/sealed-bmw-connector-sets

Mating BMW Power Socket Plug

https://fmsaccessories.com/power-socket-male-plug





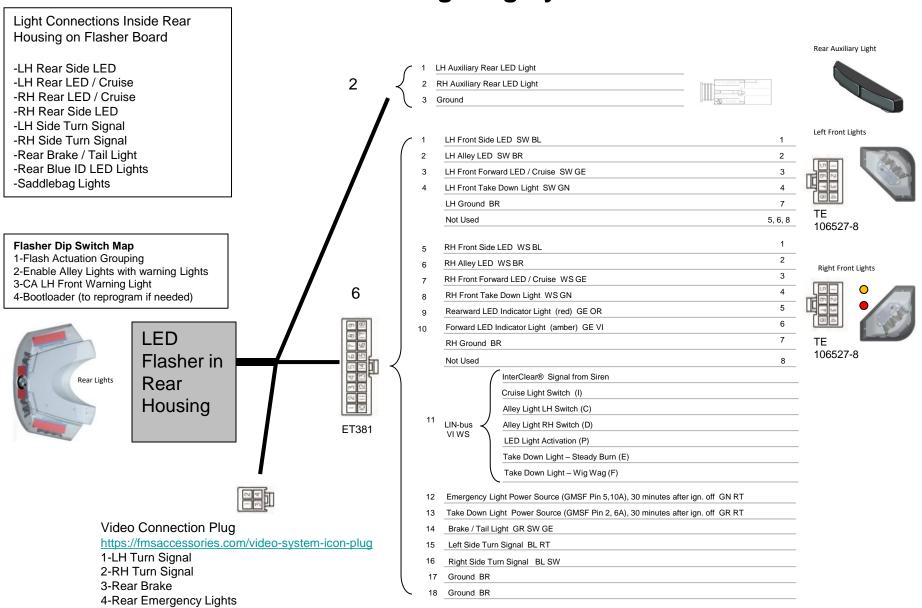




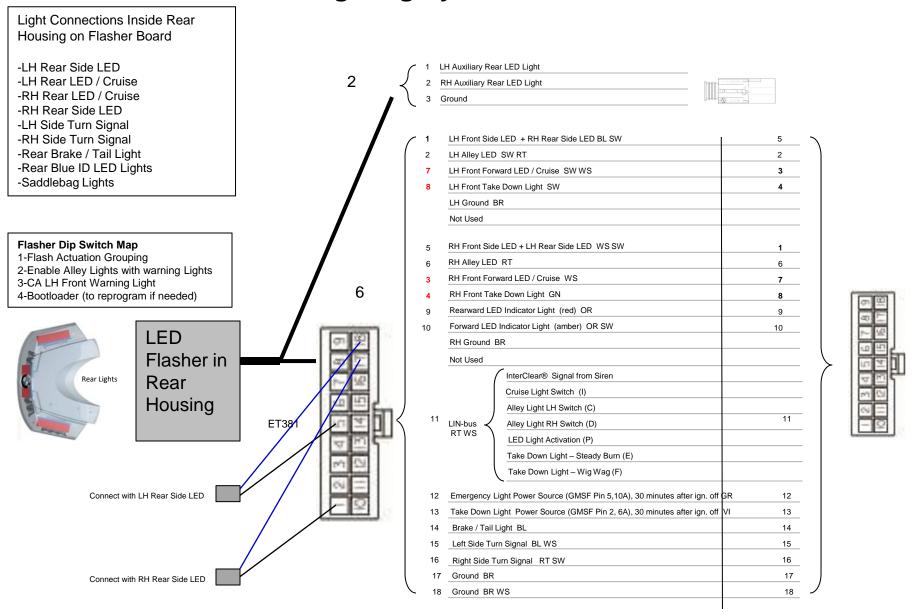


Connect to heated clothing or other 12v DC electrical needs

R 1200 / 1250 RT-P Harness Connections MY 2015 forward LED Lighting System



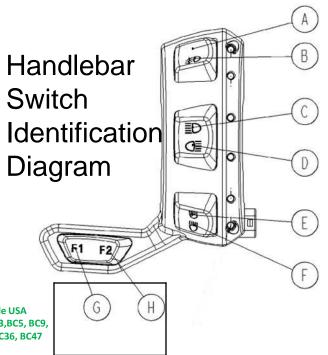
R 1200 / 1250 RT-P Harness Connections MY 2015 forward LED Lighting System – LAPD Harness



General Module SF Controller System Output Allocation

Pin Location	Amps	Running Time*	Description	
34	2A	30 min	F2, PTPA Switch Output (H) SW/RT x1715	
35	2A	25 min	Accessory II Power Source GN WS x1711	
36	2A	30 min	Accessory III Power Source GN BL X885	
47	2A	30 min	Map Light GE x1718	
2	6A	30 min	TDL Power Source GR RT A381	
1	6A	30 min	Siren Power (power stays on 30 min for PA)	
9	0.3A	30 min	Radio Power Relay (FUNK) BL WS x865	
8	0.6A	30 min	Power Supply P-Switches	
21	0.6A	30 min	PTT 2 (license reading) SW GN x1715	
3	6A	30 min	Radar Power Source + Cig. Lighter RT VI x1712	
22	0.3A		Not Used	
23	0.65A	30 min	F1, PTT Output (G) SW GR x1715	
7	2A	30 min	Radio Speaker Mute Switch output to Speaker Relay	
20	2A	30 min	Helmet Headset Interface Power Source SW VI x1715	
46	6A	30 sec	Gun Lock Power Source (hold power on for 30 seconds – lapse after ignition is off) GR RS x1716	
37			Authority Relay	
51	0.3A		Battery Voltage Measurement	
5	10A	30 min	Emergency Lights Power Source GN RT a381	
33	2A	30 sec	Accessory I Power Source + Radio Box Power Unlocking System GN RT x884	
			© 10-2020 FM	

^{*}after ignition off



BU Behörde USA (c) BC1,BC2,BC3,BC5, BC9, BC20, BC35, BC36, BC47	G H		
	X113A		
A (Taster)	(T) BC21		
B (Taster)	wie Serie		
C (Schalter rastend)	auf LIN		
D (Schalter rastend)	auf LIN		
E (Schalter rastend)	auf LIN		
F (Schalter rastend)	auf LIN		
(F1) G (Taster)	(T) BC23		
(F2) H (Taster)	(T) BC34 (m)		
l (Taster)	auf LIN		
J (Taster)	(R) SW		
K (Taster)	(intern) SW		
L (Taster)	(R) BC7		
M (Taster)	(intern) SW		
N (Taster)	(T) BC46 (40s)		
(F3) O (Taster)	auf LIN		
(F4) P (Taster)	auf LIN		
Hupe	auf LIN		

Ref	Description	Type*	Indicator
Α	PTT 2	Т	-
В	Auxiliary Headlight	Т	-
С	Alley Light – Left	R	Blue
D	Alley Light – Right	R	Blue
E	Take Down Light – Steady Burn	R	Green
F	Take Down Light – Wig Wag	R	Red
G	Push-To-Talk	Т	-
Н	Push-To-PA	Т	-
1	Cruise Light (US not X114A) no BCA	Т	Yellow
J	Headlight "OFF"	Т	Green
K	BC Speedometer Speed Lock	Т	-
L	RH Radio Speaker Mute	Т	Blue
М	Rear Two-Way Flashers	Т	Red
N	Gun Lock "OPEN"	Т	-
0	Siren Activation	Т	-
Р	Emergency Light Activation	Т	-
	* (T)entative Switch (push-button) (R)	ocker switch,	stay in position